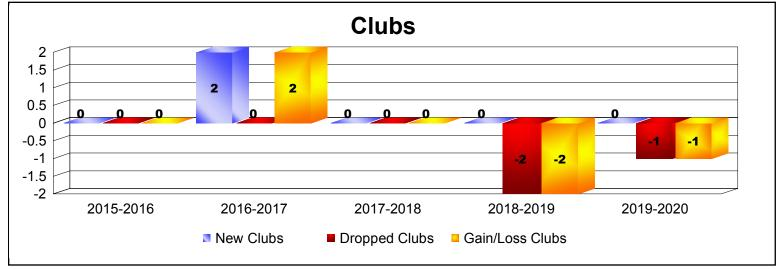
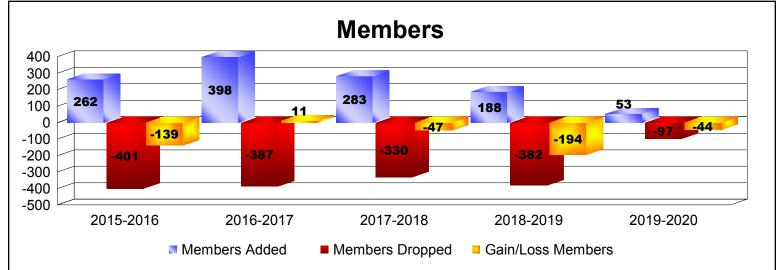
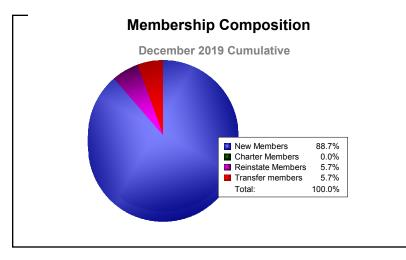
District 43 K

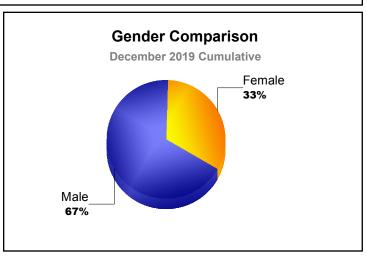
As of December 2019 Cumulative

Year	New Clubs	Dropped Clubs	Gain/ Loss Clubs	New Members	Charter Members	Reinstate Members	Transfer Members	Total Member Added	Total Members Dropped	Gain/ Loss Members
2015-2016	0	0	0	235	9	10	8	262	-401	-139
2016-2017	2	0	2	283	54	16	45	398	-387	11
2017-2018	0	0	0	248	4	17	14	283	-330	-47
2018-2019	0	-2	-2	179	0	1	8	188	-382	-194
2019-2020	0	-1	-1	47	0	3	3	53	-97	-44
Average	0	-1	0	198	13	9	16	237	-319	-83









MBR0065 Page 1 of 1 1/6/2020 4:36:13AM